Computer Programming-1

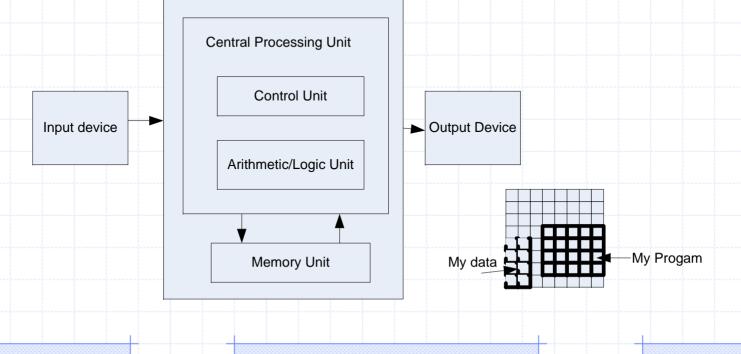
Chapter 1 : Introduction

Chapter Outline

- What a computer is
- What a computer program is
- The Programmer's Algorithm
- How a program that you write in Java is changed into a form that your computer can understand
- Characteristics of Java

What Is a Computer?

- Computer
 - Executes statements (computations/logical decisions)
- Hardware : Physical devices of computer system
- Software: Programs that run on computers



Computer Organization

Six logical units of computer system

- Input unit (Mouse, keyboard)
- Output unit (Printer, monitor, audio speakers)
- Memory unit (Retains input and processed information)
- Central processing unit (CPU) which consists of:
 - Control unit (Supervises operation of other devices)
 - Arithmetic and logic unit (ALU) (Performs calculations)
- Secondary storage unit (Hard drives, floppy drives)

What a computer program is?

- For a computer to be able to perform specific tasks (i.e. print what grade a student got on an exam), it must be given instructions to do the task.
- The set of instructions that tells the computer to perform specific tasks is known as a *computer program*

Levels of Abstraction

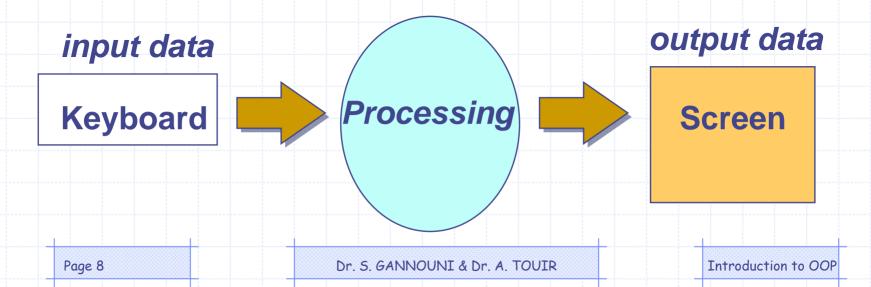
- Human thought
- Pseudo-Natural Language (English, Arabic)
 - High Level Programming Language (C, C++, Java, ...)
- Machine Code

The Programmer's Algorithm

- An algorithm is a finite sequence of instructions that produces a solution to a problem.
- The programmer's algorithm:
 - Define the problem.
 - Plan the problem solution.
 - Code the program.
 - Compile the program.
 - Run the program.
 - Test and debug the program.

Defining the Problem

- The problem must be defined in terms of:
 - Input: Data to be processed.
 - Output: The expected result.
 - Look for nouns in the problem statement that suggest output and input.
 - and **processing**: The statements to achieve.
 - Look for verbs to suggest processing steps.



Input and Output

Inputs

- Can come from many sources, such as users, files, and other programs
- Can take on many forms, such as text, graphics, and sound

Outputs

 Can also take on many forms, such as numbers, text, graphics, sounds, or commands to other programs

Example 1 Area and Perimeter of a rectangle

Input

- Length
- width

Processing

- Area = length*width
- Perimeter = 2*(length + width)

Output

- Area
- Perimeter

Example 2 Sum and Average of 5 numbers

Input

- five number x1, x2, x3, x4, x5
- Processing
 - Sum = x1+x2+x3+x4+x5
 - Average = Sum/5
- Output
 - Sum
 - Average

Example 3 Area and Perimeter of a circle

• Input

- Radius
- PI

Processing

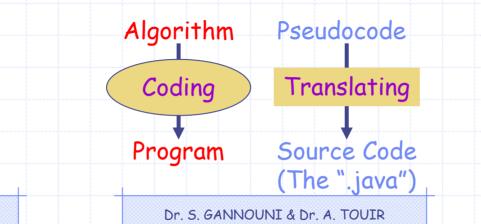
- Area = PI * Radius * Radius
- Perimeter = 2 * PI * Radius
- Output
 - Area
 - Perimeter

Planning the Solution

 When planning, algorithms are used to outline the solution steps using
Englishlike statements, called
pseudocode.

Coding the Program

- Coding is writing the program in a formal language called Programming Language.
 - **Programming Language :** A set of rules, symbols and special words used to write statements.
- The program is written by translating the algorithm steps into a programming language statements.
- The written program is called *Source code* and it is saved in a file with ".java" extension.

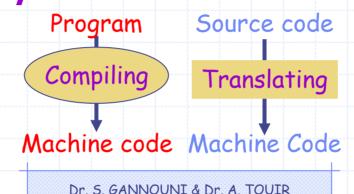


Why Coding in Programming Languages

- We write computer programs (i.e. a set of instructions) in programming languages such as C, C++, and Java.
- We use these programming languages because they are easily understood by humans
- But then how does the computer understand the instructions that we write?

Compiling Computer Programs

- Computers do not understand programs written in programming languages such as C++ and Java
- Programs must first be converted into machine code that the computer can run
- A Software that *translates* a programming language statements into machine code is called a *compiler*



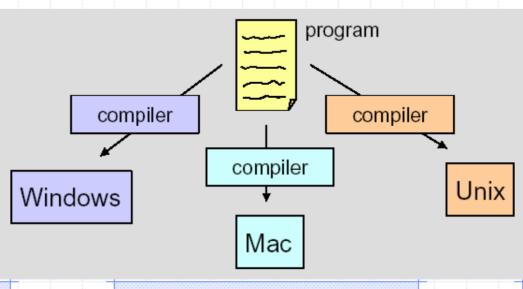
Introduction to OOP

Programming Language Compiler

- A compiler is a software that:
 - Checks the correctness of the source code according to the language rules.
 - Syntax errors are raised if some rules were violated.
 - *Translates* the source code into a machine code if no errors were found.

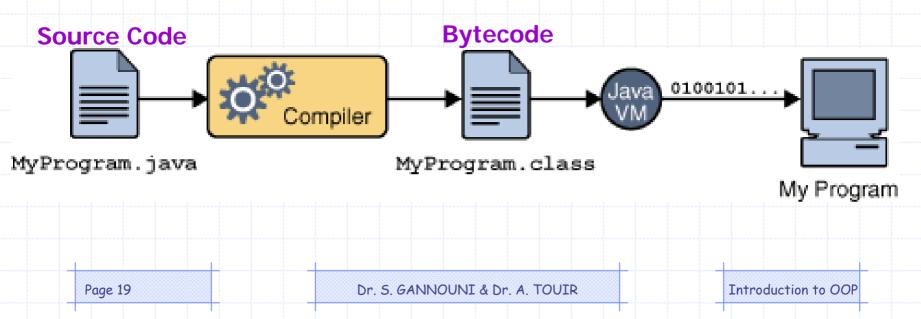
Platform dependent Compiling

 Because different *platforms*, or hardware architectures along with the operating systems (Windows, Macs, Unix), require different machine code, you must compile most programs separately for each platform.



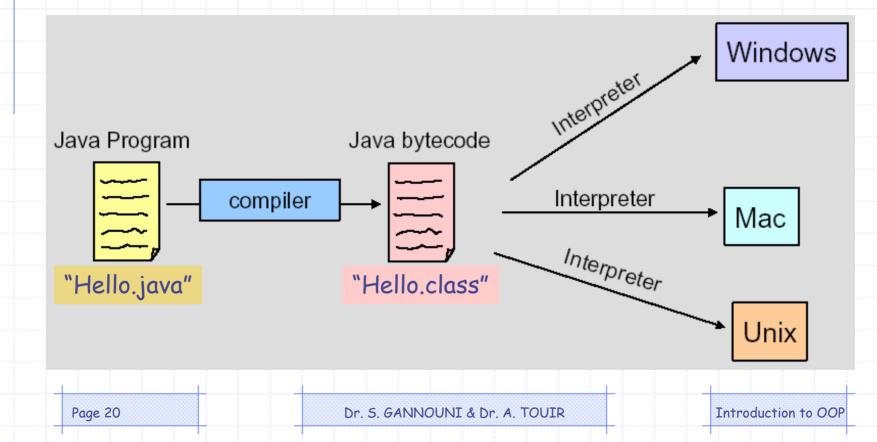
Compiling Java Programs

- The Java compiler produces bytecode (a ".class" file) not machine code from the source code (the ".java" file).
- Bytecode is converted into machine code using a Java Interpreter

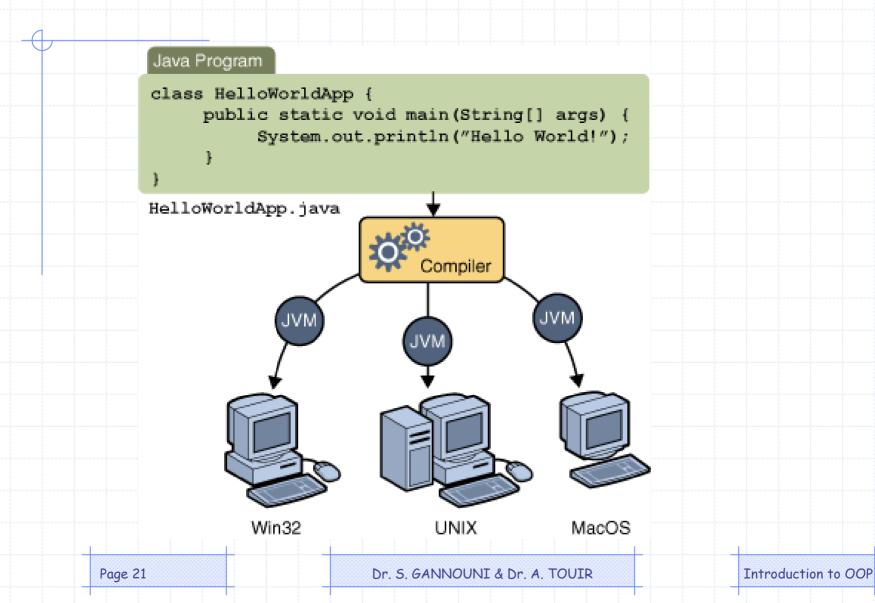


Platform Independent Java Programs Compiling

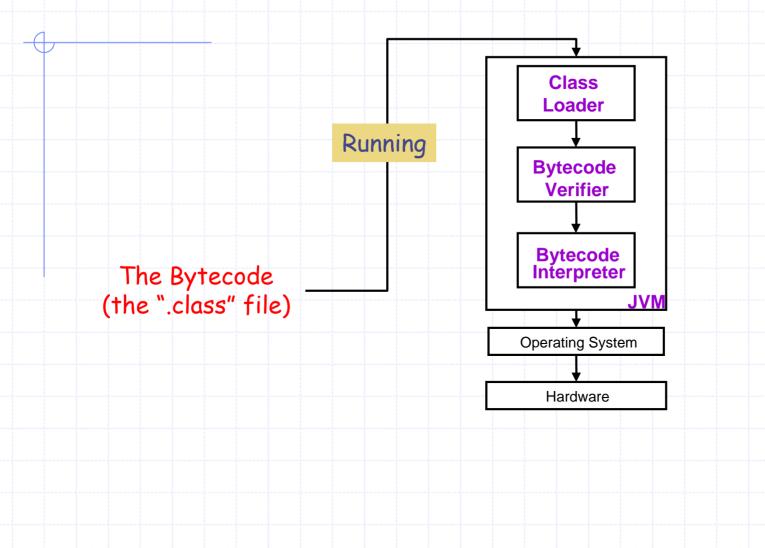
 You can run bytecode on an computer that has a Java Interpreter installed



Multipurpose Java Compiling



Running The Program



Page 22

Dr. S. GANNOUNI & Dr. A. TOUIR

Introduction to OOP

The Java Virtual Machine Components

The Class Loader

stores bytecodes in memory

Bytecode Verifier

 ensures bytecodes do not violate security requirements

Bytecode Interpreter

translates bytecodes into machine language

The Java Virtual Machine

 The class Loader, the Bytecode Verifier and Interpreter constitute the Java Virtual Machine (JVM).

- JVM is platform specific.
- The interpreter translates the bytecodes into specific machine commands.

Testing and Debugging the Program

Testing

Be sure that the output of the program conforms with the input.

There are two types of errors:

- Logical Errors: The program run but provides wrong output.
- Runtime errors: The program stop running suddenly when asking the OS executing a non accepted statement (divide by zero, etc).

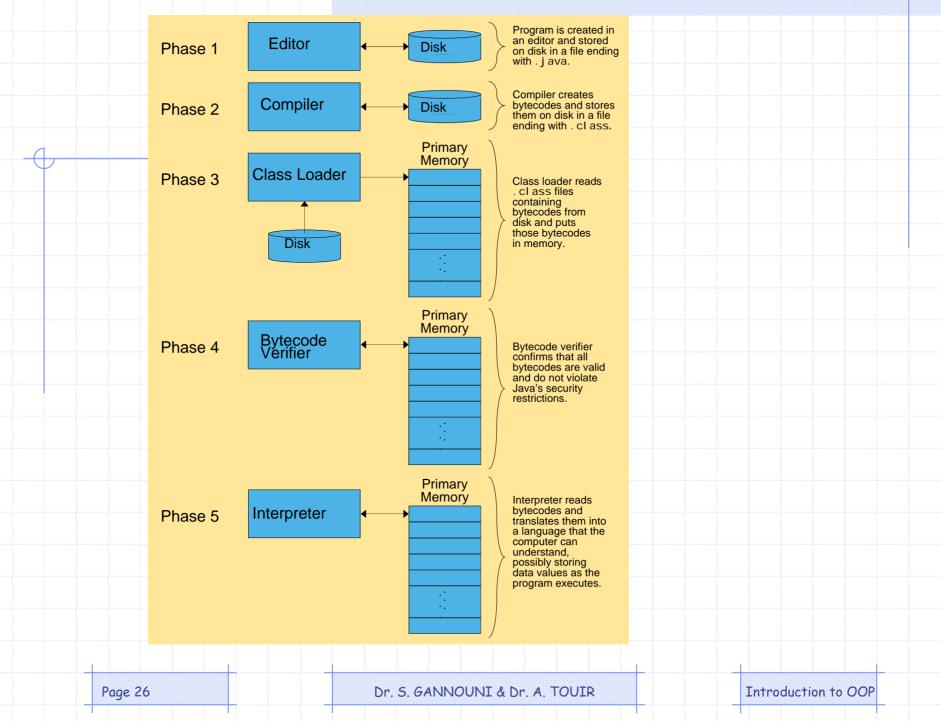
Debugging

- Find, Understand and correct the error

Page 25

Dr. S. GANNOUNI & Dr. A. TOUIR

Introduction to OOP



Some Characteristics of Java

Object-Oriented

- Combines data and behavior into one unit -> objects
- Provides Data abstraction and encapsulation
- Decompose program into objects.
- Programs are collections of interacting and cooperating objects.

Platform-independent

- Portable
- Architecture neutral
- "Write-once, run-anywhere"
- Secure
 - The bytecode verifier of the JVM :
 - checks untrusted bytecode
 - controls the permissions for high level actions.